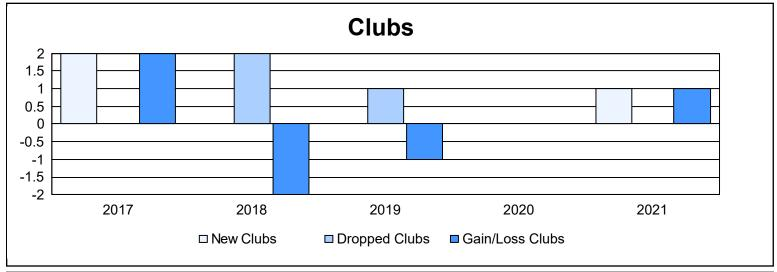
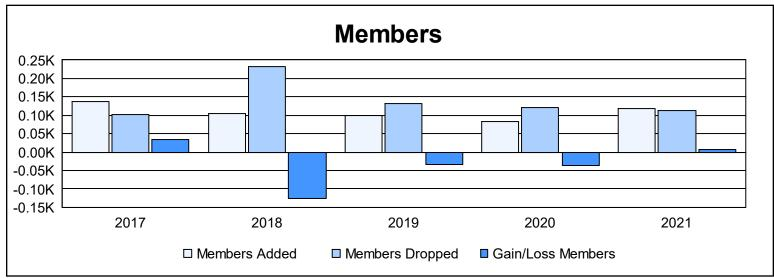
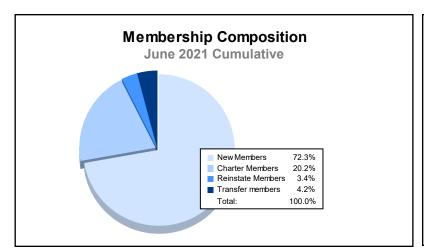
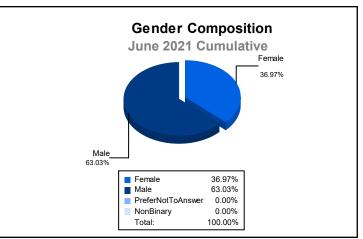
District 11 A1 As of June 2021 Cumulative

Year	New Clubs	Dropped Clubs	Gain/ Loss Clubs	New Members	Charter Members	Reinstate Members	Transfer Members	Total Member Added	Total Members Dropped	Gain/ Loss Members
2016-2017	2	0	2	86	40	8	3	137	103	34
2017-2018	0	2	-2	66	5	16	19	106	232	-126
2018-2019	0	1	-1	80	4	12	3	99	133	-34
2019-2020	0	0	0	53	2	26	3	84	120	-36
2020-2021	1	0	1	86	24	4	5	119	113	6
Average	1	1	0	74	15	13	7	109	140	-31









MBR0065 Page 2 of 2 9/7/2021 2:59:29AM